www.chalesh.ir

TradeGuider RT V4 - [ES #F,1H]
File Edit View Data Feed Chart Trends Analysis Tools Scanners Window Help
ES #F,1H
ES #F,1H 20:00 31 Jan 14 O 1784.75 H 1784.75 L 1774.50 C 1776.25 V 383725
1781.14
1790
1785
1780
1777.00
1775
1770
1765
1760
A
B
C
D
E
F
G
165.64 k
05:00 06:00 09:00 11:00 12:00 14:00 17:00 18:00 20:00
Bar Down Vol UHigh Spr Wide Close Low Price: 1781.14
Start
13:19
02/02/2014

صفحه ۱۱

www.chalesh.ir

TradeGuider EOD V4 - [S&P 500 INDEX In Daily]
S&P 500 INDEX In Daily
$SPX 19 Feb 14 O 0.00 H 0.00 L 0.00 C 0.00 V 0
A
B
C
D
E
F
1860
1840
1820
1800
1780
1760
1740
1727.92
* Volume in millions
2305
NO DEMAND
Bar: N/A Vol: Zero Spr: None Close: N/A Price: 1727.92 Chg: None
Start
13:12
16/02/2014

صفحه ۱۵

TradeGuider EOD V4 - [APPLE INC Daily]
APPLE INC Daily
AAPL 13 Feb 14 O 534.66 H 544.85 L 534.28 C 544.43 V 10.99 M
560
550.05
540
530
520
510
500
490
A
15.24 M
NO DEMAND
Bar: Up Vol: Low Spr: Wide Close: High Price: 550.05 Chg: Wide
Start

صفحه ۱۷

www.chalesh.ir

TradeGuider RT V4 - [ES #F.5]
ES #F.5 22:15 21 Feb 14 O 0.00 H 0.00 L 0.00 C 0.00 V 0
1839
1838
1837
1836
1835
1834
1833.50
1833
1833.07
1832.12
A
B
C
D
11.47 k
19:45
20:00
20:15
20:30
20:45
21:00
21:30
21:45
Bar N/A Vol Zero Spr None Close N/A Price 1832.12
Start

صفحه ۲۰

TradeGuider RT V4 - [ES #F,1H]
File Edit View Data Feed Chart Trends Analysis Tools Scanners Window Help
ES #F,1H
22:00 20 Feb 14 O 1868.25 H 1869.75 L 1859.25 C 1860.75 V 4040
1865
1860.75
1855
1850
1845
A
B
C
D
E
F
G
H
146.12 k
16:00
20/2
02:00
04:00
08:00
10:00
14:00
16:00
20:00
Bar Up Vol VLow Spr Narrow Close High Price: 1868.78
Start
12:43
02/03/2014

صفحه ۲۲

TradeGuider EOD V4 - [DOW JONES INDU I Daily]
DOW JONES INDU I Daily
$INDU 07 Mar 14 O 16424.53 H 16505.70 L 16398.86 C 16452.72 V 493
A
B
C
D
E
F
G
H
I
J
* Volume in millions
NO DEMAND
Bar: Up Vol: Low Spr: Narrow Close: Middle Price: 15913.77 Chg: Narrow3083

صفحه ۲۴

www.chalesh.ir

www.chalesh.ir

www.chalesh.ir

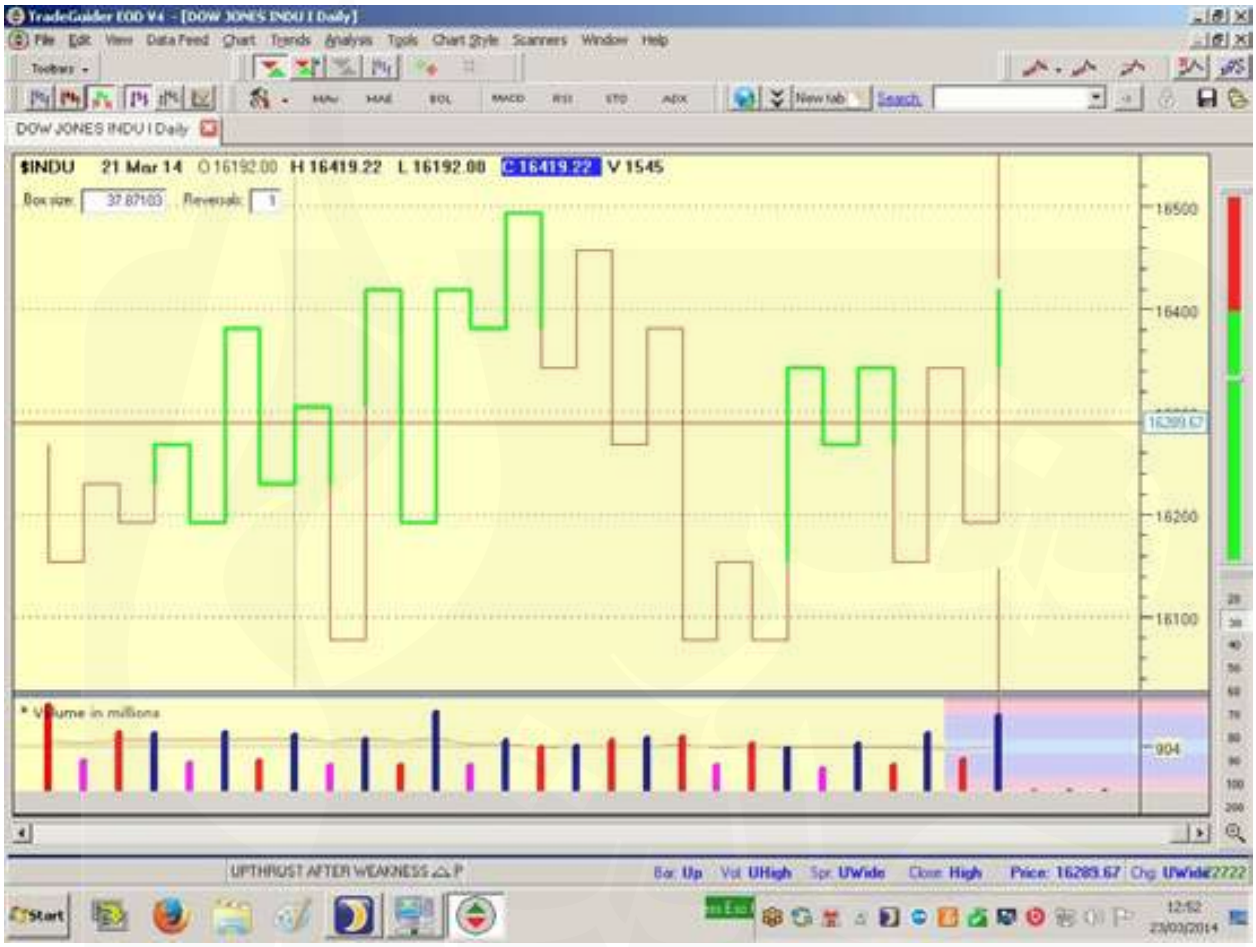

www.chalesh.ir

TradeGaider EOD V4 - [DOW JONES INDU I Daily]
DOW JONES INDU I Daily
$INDU 28 Mar 14 O 16267.77 H 16414.86 L 16267.77 C 16323.86 V 471
A
B
C
D
E
F
16500
16400
16300
16100
16000
563
NO DEMAND
Bar: Up Vol: Low Spr: Average Close: Middle Price: 16289.52 Chg: Narrow5882

صفحه ۳۳

TradeGuider EOD V4 - [DOW JONES INDU I Daily]
DOW JONES INDU I Daily
$INDU 04 Apr 14 O 16576.02 H 16631.63 L 16392.77 C 16412.71 V 550
A
B
C
D
E
F
* Volume in millions
NO DEMAND

صفحه ۳۵

TradeGuider RT V4 - [6J #F,4H]
File Edit View Data Feed Chart Trends Analysis Tools Scanners Window Help
6J #F,4H
20:00 04 Apr 14 O 0.9689 H 0.9693 L 0.9682 C 0.9689 V 5614
A
B
C
D
E
F
G
0.985
0.98
0.975
0.97
0.9689
0.965
0.96
0.9587
20.57 k
26/3
27/3
28/3
30/3
1/4
2/4
3/4
4/4
Bar: Down Vol: VLow Spr: Narrow Close: Middle Price: 0.9587
Start
13:43
06/04/2014

صفحه ۳۷

www.chalesh.ir

TradeGuider EOD V4 - [DOW JONES INDU I -> Weekly]
DOW JONES INDU I -> Weekly
$INDU 11 Apr 14 O 16414.15 H 16456.12 L 16015.32 C 16026.25 V 2978
16500
16000
15500
15136.84
15000
14500
* Volume in millions
2771
NO DEMAND
Bar: Down Vol: Avg Spr: Wide Close: Low Price: 15136.84

صفحه ۴۱

www.chalesh.ir

TradeGuider RT V4 - [6A #F,30]
File Edit View Data Feed Chart Trends Analysis Tools Scanners Window Help
6J #F,15
6A #F,30
23:00 17 Apr 14 O 0.9291 H 0.9291 L 0.9291 C 0.9291 V 1
0.933
0.932
0.931
0.93
0.9291
A
B
C
D
E
F
1484
09:00
11:00
12:00
13:00
14:00
15:00
16:00
17:00
18:00
19:00
20:00
21:00
22:00
Bar GapDn Vol VLow Spr None Close Low Price 0.9339
Start
13:17
20/04/2014

صفحه ۴۴

www.chalesh.ir

www.chalesh.ir

www.chalesh.ir

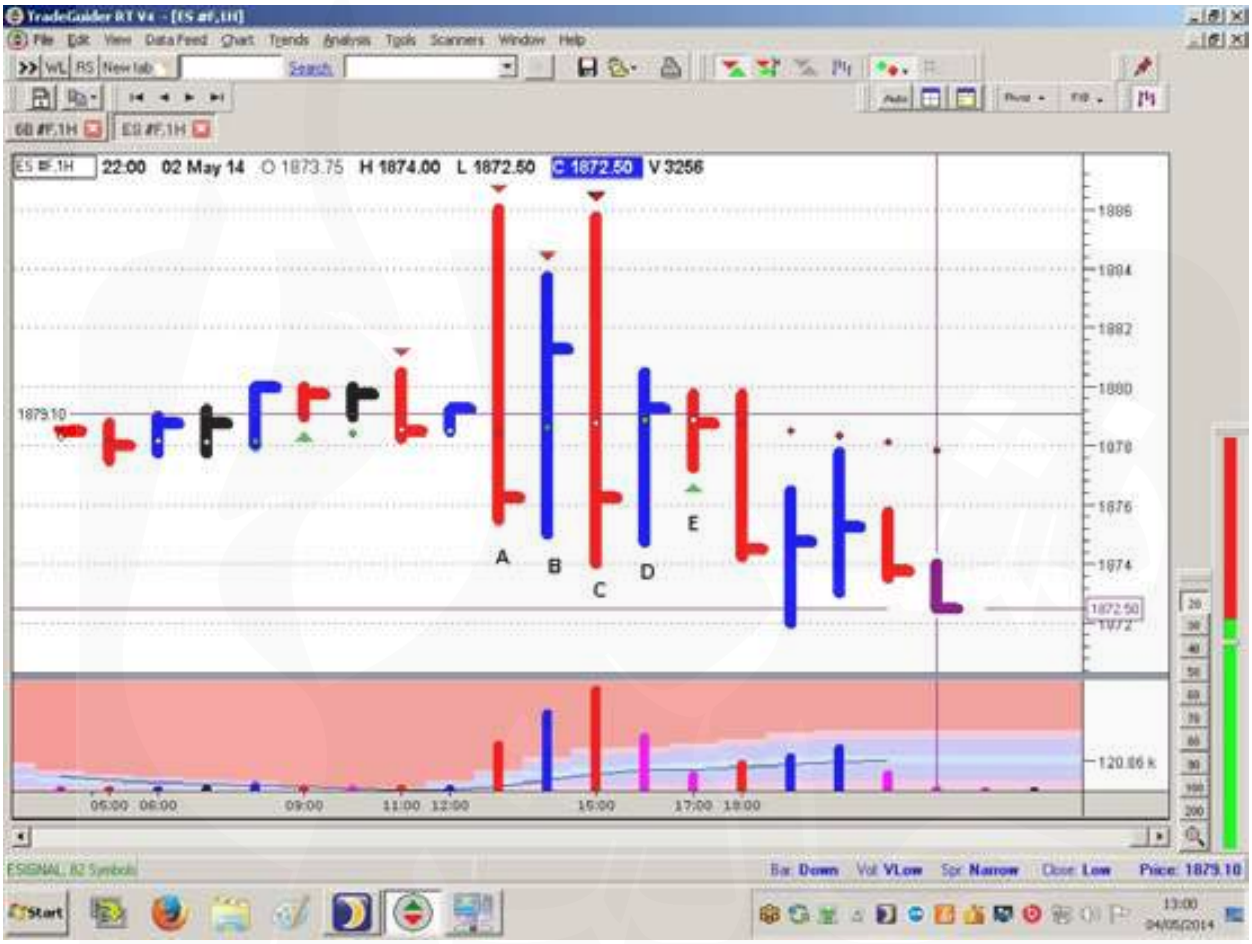
TradeGuider RT V4 - [ES #F,1H]
ES #F,1H 22:00 02 May 14 O 1873.75 H 1874.00 L 1872.50 C 1872.50 V 3256
1879.10
A
B
C
D
E
1886
1884
1882
1880
1878
1876
1874
1872.50
120.86 k
05:00 06:00 09:00 11:00 12:00 15:00 17:00 19:00
Bar: Down Vol: VLow Spr: Narrow Close: Low Price: 1879.10

صفحه ۵۱

02 May 14 O 0.9241 H 0.9253 L 0.9175 C 0.9240 V 39156
A
B
C
D
0.9267
0.9240
61.67 k
Bar Down Vol Low Spr Wide Close High Price 0.9267

صفحه ۵۳

www.chalesh.ir

20:00 16 May 14 O 1872.75 H 1875.75 L 1872.25 C 1875.25 V 295643
1900
1895
1890
1885
1880
1875.25
1870
1865
1860
A
B
C
325.81 k
13/5
14/5
15/5
16/5

صفحه ۵۶

TradeGuider EOD V4 - [S&P 500 INDEX In Daily]
S&P 500 INDEX In Daily
$SPX 26 May 14 O 0.00 H 0.00 L 0.00 C 0.00 V 0
A
B
C
D
E
F
1900
1890
1880
1870
1860
1707
NO DEMAND
Bar: N/A Vol: Zero Spr: None Close: N/A Price: 1854.94 Chg: None
Start
13:33
25/05/2014

صفحه ۵۷

www.chalesh.ir

www.chalesh.ir

TradeGuider RT V4 - [ES #F,1H]
File Edit View Data Feed Chart Trends Analysis Tools Scanners Window Help
ES #F,1H
ES #F,1H 22:00 30 May 14 O 1919.00 H 1919.50 L 1919.00 C 1919.00 V 2068
1922.5
1920
1919.00
1917.5
1915
1912.5
1910
1907.5
1905
A
B
C
D
E
F
G
80.94 k
00:00 08:00 16:00 29/5 04:00 08:00 16:00 30/5 04:00 08:00 16:00
Bar Down Vol VLow Spr VNarrow Close Low Price 1902.47
Start
12:52
01/06/2014

صفحه ۶۳

www.chalesh.ir

TradeGuider EOD V4 - [S&P 500 INDEX In Daily]
S&P 500 INDEX In Daily
$SPX 13 Jun 14 O 1930.80 H 1937.38 L 1927.69 C 1936.16 V 1571
A
B
C
D
E
F
G
1960
1940
1930.13
1920
1900
1880
1860
* Volume in millions
1552
NO DEMAND
Bar Up Vol Avg Spr Average Close High Price 1930.13 Chg Average605
Start
13:11
15/06/2014

صفحه ۶۸

www.chalesh.ir

www.chalesh.ir

TradeGuider EOD V4 - [Gold Daily]
Gold Daily
/GC 20 Jun 14 O 1320.3 H 1322.5 L 1307.1 C 1316.6 V 152257
50% 1275.2
A
B
C
D
1320
1300
1280
1260
1240
SUPPLY COMING IN
Bar: Up Vol: High Spr: Average Close: Middle Price: 1281.5 Chg: Narrow

صفحه ۷۴

TradeGuider EOD V4 - [EUR/USD Daily]
EUR/USD Daily
EUR/USD 20 Jun 14 O 1.3610 H 1.3634 L 1.3562 C 1.3597 V 331215
A
B
C
D
SUPPLY COMING IN

صفحه ۷۵

TradeGuider EOD V4 - [DOW JONES INDU I Daily]
DOW JONES INDU I Daily
$INDU 20 Jun 14 O 16920.62 H 16978.82 L 16920.62 C 16947.08 V 536
A
B
C
D
E
F
G
H
16900
16800
16700
16600
16500
16400
16300
* Volume in millions
385
TEST
Bar: Up Vol: High Spr: Narrow Close: Middle Price: 16976.49 Chg: Narrow256
Start

صفحه ۷۷

TradeGuider EOD V4 - [S&P 500 INDEX In Daily]
FTSE 100 INDEX Weekly
BAE SYSTEMS ORD Weekly
BARCLAYS ORD Weekly
BRITISH AMERICAN Weekly
S&P 500 INDEX In Daily
$SPX 11 Jul 14 O 1965.76 H 1968.67 L 1959.63 C 1967.57 V 1473
A
B
C
D
E
* Volume in millions
TEST

صفحه ۸۰

TradeGuider EOD V4 - [S&P 500 INDEX In Daily]
S&P 500 INDEX In Daily
$SPX 18 Jul 14 O 1961.54 H 1979.91 L 1960.82 C 1978.22 V 1893
A
B
C
D
E
F
* Volume in millions
TEST

صفحه ۸۲

TradeGuider EOD V4 - [NASDAQ 100 Index Daily]
NASDAQ 100 Index Daily
$IUXX 30 Jul 14 O 0.00 H 0.00 L 0.00 C 0.00 V 0
A
B
C
D
E
F
* Volume in millions
TEST

صفحه ۷۴

TradeGuider EOD V4 - [NASDAQ 100 Index Daily]
NASDAQ 100 Index Daily
$IUXX 08 Aug 14 O 3864.09 H 3890.63 L 3848.49 C 3888.09 V 438
A
B
C
D
E
F
G
H
* Volume in millions
TEST
Bar: Up Vol: Avg Spr: Average Close: High Price: 3737.29 Chg: Wide 3015

صفحه ۸۶

TradeGuider RT V4 - [ES #F.20]
ES #F.20
20:40 08 Aug 14 O 1926.00 H 1928.25 L 1925.50 C 1926.75 V 129197
1930
1925
1923.25
1920
1915
1910
1905
1905.52
50.08 k
13:00
14:20
15:00
16:00
17:20
19:00
19:20
20:20
21:00
POTENTIAL BUYING CLIMAX
Bar Up Vol UHigh Spr Narrow Close Middle Price 1905.52
Start
13:00
10/08/2014

صفحه ۸۸

www.chalesh.ir

TradeGuider EOD V4 - [DOW JONES INDU I Daily]
$INDU 05 Sep 14 O 17065.89 H 17137.36 L 17009.62 C 17137.36 V 370
A
B
C
D
E
F
G
H
17100
17000
16900
16800
16700
16600
16500
* Volume in millions
337
SELLING PRESSURE Price trend
Bar Up Vol Avg Spr Wide Close High Price: 17176.18 Chg Wide 6777

صفحه ۹۵

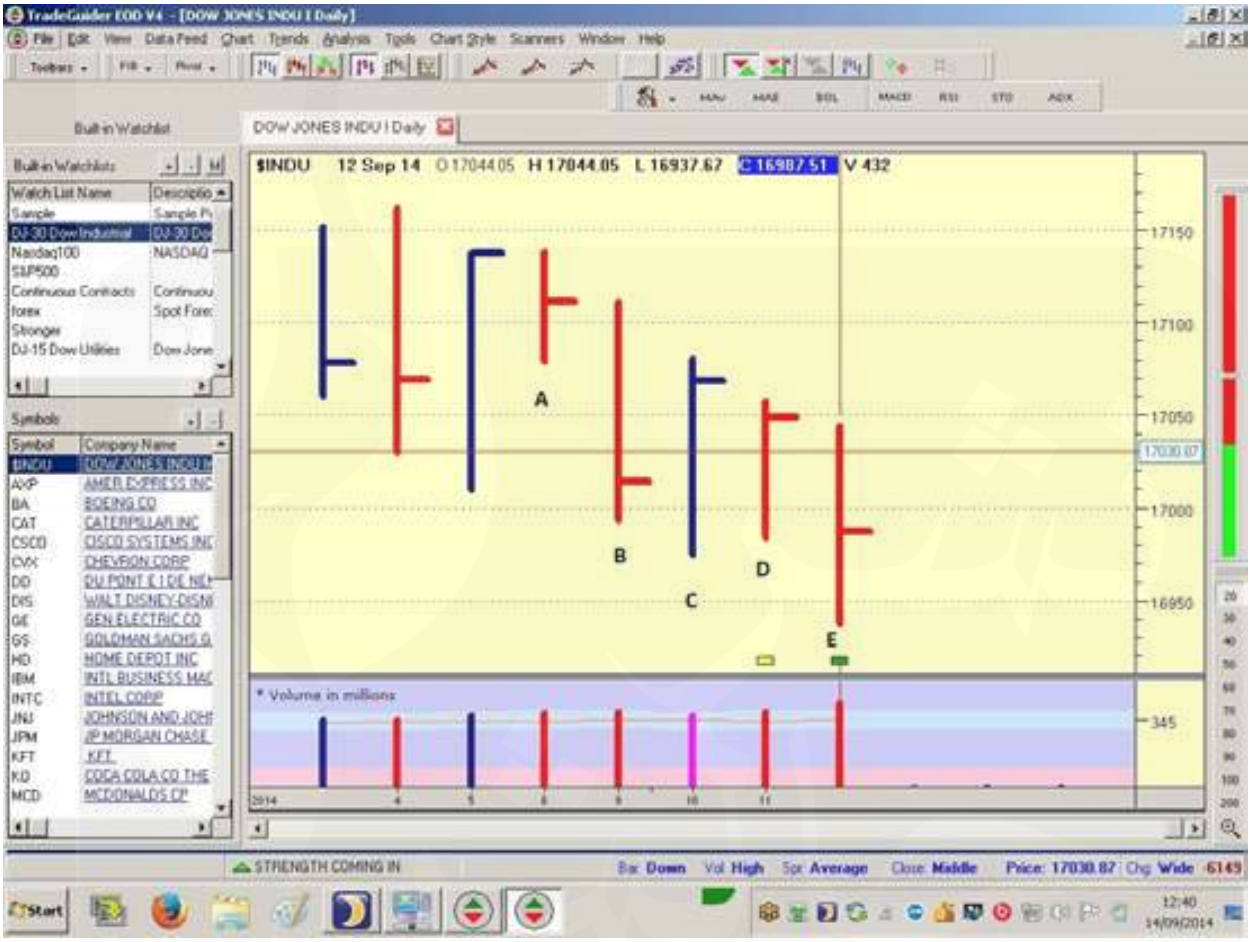
TradeGuider EOD V4 - [DOW JONES INDU I Daily]
DOW JONES INDU I Daily
$INDU 12 Sep 14 O 17044.05 H 17044.05 L 16937.67 C 16987.51 V 432
A
B
C
D
E
17150
17100
17050
17000
16950
* Volume in millions
345
STRENGTH COMING IN
Bar Down Vol High Spr Average Close Middle Price: 17030.87 Chg Wide -6149

صفحه ۹۸

www.chalesh.ir

TradeGuider EOD V4 - [DOW JONES INDU I Daily]
DOW JONES INDU I Daily
$INDU 19 Sep 14 O 17267.21 H 17350.64 L 17257.46 C 17279.74 V 781
A
B
C
D
E
F
17300
17200
17100
17000
Volume in millions
413
UPTHRUST
Bar: Up Vol: UHigh Spr: Narrow Close: Low Price: 16894.16 Chg: Narrow1375
Start
12:30
21/09/2014

صفحه ۱۰۲

www.chalesh.ir

TradeGuider EOD V4 - [DOW JONES INDU I Daily]
DOW JONES INDU I Daily
$INDU 03 Oct 14 O 16802.20 H 17027.84 L 16802.20 C 17009.69 V 440
A
B
C
D
E
F
G
H
17400
17300
17200
17100
17000
16900
16800
16700
16610.69
* Volume in millions
459
TEST AFTER SHAKEOUT
Bar Up Vol Avg Spr Wide Close High Price: 16610.69
Start

صفحه ۱۰۶

TradeGuider EOD V4 - [DOW JONES INDU I Daily]
DOW JONES INDU I Daily
$INDU 22 Oct 14 O 0.00 H 0.00 L 0.00 C 0.00 V 0
A
B
C
D
E
F
17400
17200
17000
16800
16600
16400
16200
16000
15800
15710.72
* Volume in millions
500
POTENTIAL PROFESSIONAL BUYING
Bar N/A Vol Zero Spr None Close N/A Price: 15710.72 Chg None
Start
13:11
19/10/2014

صفحه ۱۰۹

TradeGuider EOD V4 - [S&P 500 INDEX In -> Weekly]
$SPX 07 Nov 14 O 2018.21 H 2034.26 L 2001.01 C 2031.92 V 9766
A
B
C
D
2050
2000
1950
1900
1850
1800.03
* Volume in millions
9241
NO SUPPLY
Bar Up Vol Avg Spr Narrow Close High Price 1800.03 Chg Narrow1387

صفحه ۱۱۲

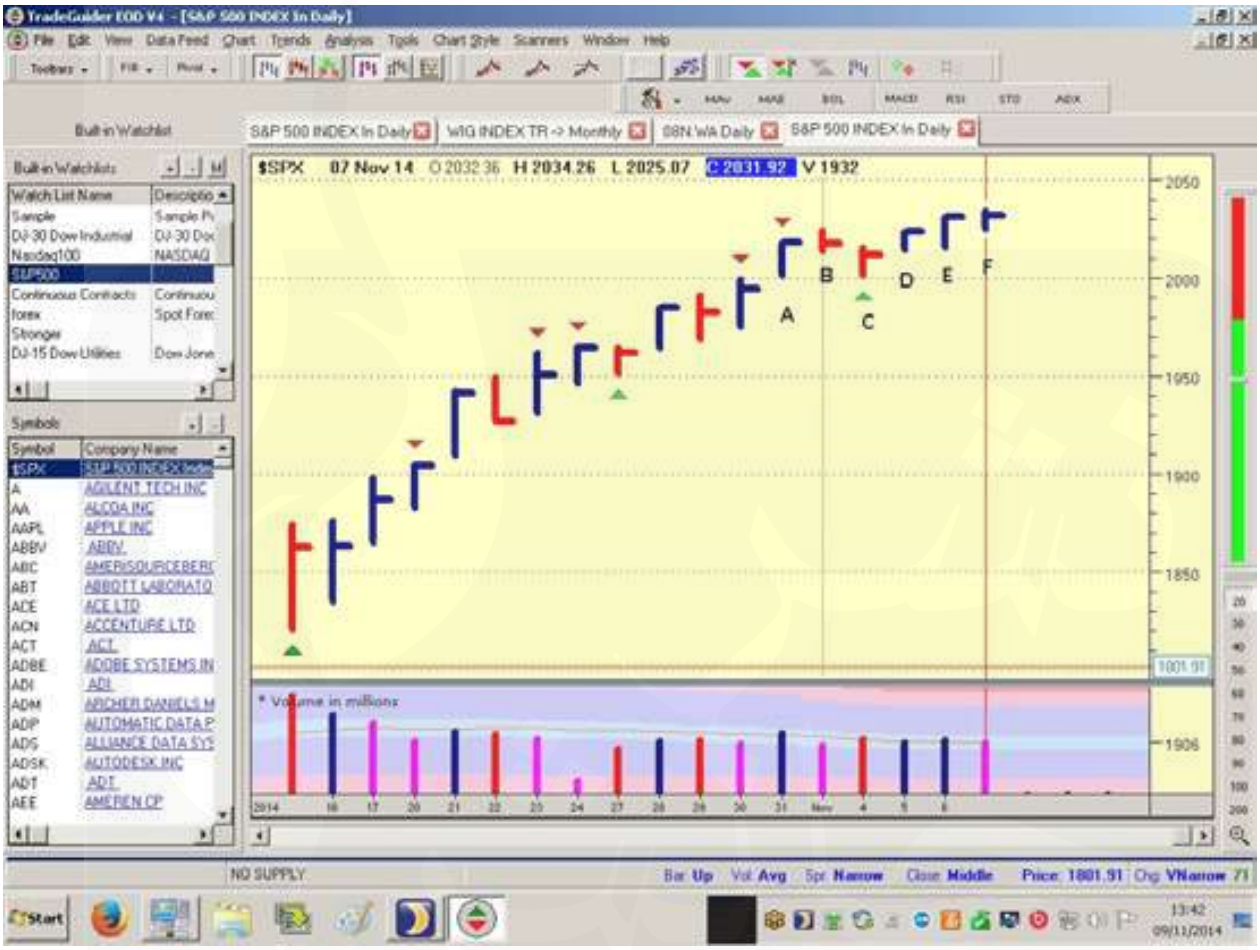

www.chalesh.ir

TradeGuider EOD V4 - [WIG INDEX TR Daily]
S&P 500 INDEX In Daily
WIG INDEX TR -> Monthly
WIG INDEX TR Daily
WIG 07 Nov 14 O 53411.85 H 53600.11 L 53234.87 C 53254.04 V 358452
A
B
C
D
E
F
G
H
I
J
K
L
M
N
O
375.73 k
NO SUPPLY
Bar: Down
Vol: Avg
Spr: Average
Close: Low
Price: 53417.95
Chg: Wide-25809

صفحه ۱۱۶

www.chalesh.ir

TradeGuider EOD V4 - [WIG20 Daily]
WIG20 Daily
WIG20 14 Nov 14 O 2394.32 H 2419.82 L 2385.14 C 2418.40 V 188855
2480
2460
2440
2420
2400
2380
A
B
2370.10
165.61 k
STOPPING VOLUME
Bar: Up Vol: High Spr: Wide Close: High Price: 2370.10 Chg: UWide 2503
Start

صفحه ۱۲۲

TradeGuider EOD V4 - [FTSE 100 INDEX Weekly]
File Edit View Data Feed Chart Trends Analysis Tools Chart Style Scanners Window Help
WIG20 Daily
FTSE 100 INDEX Weekly
FTSE 14 Nov 14 O 6567.24 H 6654.37 L 6566.78 C 6654.37 V 33.92 M
6800
6600
6400
6200
A
B
C
D
35.66 M
STOPPING VOLUME
Bar Up Vol Avg Spr Narrow Close High Price: 5982.57
Start
12:53
16/11/2014

صفحه ۱۲۳

www.chalesh.ir

TradeGuider RT V4 - [ES #F,D]
ES #F,D
21 Nov 14 O 2052.25 H 2072.25 L 2049.75 C 2061.75 V 1.13 M
2080
2061.75
2040
2020
2000
1980
1960
A
B
C
1945.03
1.20 M
29/10
31/10
3/11
4/11
5/11
6/11
7/11
10/11
12/11
14/11
18/11
Bar Up Vol Avg Spr Wide Close Middle Price: 1945.03
Start
17:57
23/11/2014

صفحه ۱۲۶

TradeGuider EOD V4 - [WIG20 Daily]
S&P 500 INDEX In Daily
WIG INDEX TR Daily
WIG20 Daily
WIG20 21 Nov 14 O 2400.95 H 2427.38 L 2400.42 C 2419.26 V 192627
A
B
C
D
E
F
STOPPING VOLUME
Bar Up Vol High Spr Wide Close Middle Price 2419.01 Chg VWide 2174

صفحه ۱۲۷

TradeGuider EOD V4 - [Gold Daily]
Gold Daily
/GC 21 Nov 14 O1194.0 H 1207.6 L 1186.1 C 1197.7 V 192712
1280
1240
1220
1200
1180
1160
1140
A
B
C
D
E
F
G
H
I
204.71 k
NO DEMAND
Bar Up
Vol Avg
Spr Average
Close Middle
Price 1113.4
Chg Narrow
Start
18:19
23/11/2014

صفحه ۱۲۹

TradeGuider EOD V4 - [Dow Jones INDU A Daily]
DJI 28 Nov 14 O 17830.55 H 17893.42 L 17807.78 C 17828.24 V 804692
A
B
C
D
E
18000
17800
17600
17400
17200
17000
16800
16600
16400
UPTHRUST
Bar Up Vol Avg Spr Average Close Low Price: 16266.36 Chg VNarrow

صفحه ۱۳۱

TradeGuider EOD V4 - [FTSE100 Index Daily]
FTSE 28 Nov 14 O 6723.42 H 6734.71 L 6667.08 C 6722.62 V 8.39 M
A
B
C
D
E
6800
6700
6600
6500
6400
7.02 M
SHAKEOUT
Bar: Down Vol: UHigh Spr: UWide Close: High Price: 6285.09 Chg: UWide
Start

صفحه ۱۳۲

www.chalesh.ir

www.chalesh.ir

TradeGuider EOD V4 - [DOW JONES INDU I Daily]
DOW JONES INDU I Daily
$INDU 05 Dec 14 O 17903.05 H 17991.19 L 17903.05 C 17958.79 V 451
A
B
C
D
E
F
18000
17500
17000
16500
16000
15642.52
* Volume in millions
357
UPTHRUST
Bar: Up
Vol: High
Spr: Average
Close: Middle
Price: 15642.52
Chg: VWide 5865
Start
12:40
07/12/2014

صفحه ۱۳۶

TradeGuider EOD V4 - [WIG20 Daily]
DOW JONES INDU I Daily
WIG20 Daily
WIG20 05 Dec 14 O 2427.19 H 2446.31 L 2426.34 C 2438.42 V 135693
2480
2460
2440
2420
2400
2380
A
B
C
D
E
174.24 k
TRAP UPMOVE
Bar Up
Vol Low
Spr Average
Close Middle
Price 2375.81
Chg Wide
2121
Start

صفحه ۱۳۸

TradeGuider EOD V4 - [S&P 500 INDEX In Daily]
S&P 500 INDEX In Daily
$SPX 12 Dec 14 O 2030.36 H 2032.25 L 2002.33 C 2002.33 V 2215
A
B
C
D
E
F
G
2075
2050
2025
2000
1975
1950
1925
TRAP UPMOVE
Bar Down Vol UHigh Spr Narrow Close Low Price 1893.95 Chg Narrow3300
Start
13:19
14/12/2014

صفحه ۱۴۰

TradeGuider RT V4 - [ES #F,1H]
File Edit View Data Feed Chart Trends Analysis Tools Scanners Window Help
ES #F,1H
15:00 11 Dec 14 O 2047.00 H 2055.25 L 2045.50 C 2051.75 V 298300
A
B
C
D
E
F
2060
2050
2040
2030
2020
2010
2000
1992.50
1990
1982.72
134.21 k
08:00 10:00 14:00 16:00 20:00 12/12 02:00 04:00 08:00 10:00 14:00 16:00 20:00
SUPPLY COMING IN
Bar Up Vol UHigh Spr VWide Close Middle Price 1982.72
Start
13:23
14/12/2014

صفحه ۱۴۲

TradeGuider EOD V4 - [S&P 500 INDEX In Daily]
S&P 500 INDEX In Daily
$SPX 17 Dec 14 O 0.00 H 0.00 L 0.00 C 0.00 V 0
Box size: 3.91427 Reversals: 1
A
2080
2060
2040
2020
2000
1980
1960.87
* Volume in millions
3269
TRAP UPMOVE
Bar: N/A Vol: Zero Spr: None Close: N/A Price: 1960.87 Chg: None
Start
13:25
14/12/2014

صفحه ۱۴۴

TradeGuider EOD V4 - [WIG20 Daily]
S&P 500 INDEX In Daily
WIG20 Daily
WIG20 12 Dec 14 O 2379.51 H 2380.26 L 2360.00 C 2360.00 V 196501
A
B
C
TRAP UPMOVE
Bar: Down Vol: Avg Spr: Average Close: Low Price: 2350.14 Chg: Wide -1959

صفحه ۱۴۵

www.chalesh.ir

TradeGuider RT V4 - [ES #F.D]
ES #F.D
19 Dec 14 O 2060.25 H 2076.25 L 2056.50 C 2067.00 V 2.36 M
2080
2060
2040
2020
2000
1980
1960
1940
A
B
C
1.77 M
Bar: Up Vol: High Spr: Narrow Close: Middle Price: 1929.95

صفحه ۱۴۸

TradeGuider EOD V4 - [Dow Jones INDU A Daily]
S&P 500 INDEX In Daily
DOW JONES INDU I Daily
Dow Jones INDU A Daily
WIG20 Daily
Dow Jones INDU A Daily
DJI 19 Dec 14 O 17728.02 H 17874.03 L 17746.55 C 17804.80 V 3.44 M
18000
17800
17600
17400
17200
A
1.19 M
END OF RISING MARKET
Bar: Up
Vol: UHigh
Spr: Narrow
Close: Middle
Price: 16970.39
Start

صفحه ۱۴۹

TradeGuider EOD V4 - [WIG20 Daily]
S&P 500 INDEX In Daily
DOW JONES INDU I Daily
Dow Jones INDU A Daily
WIG20 Daily
WIG20 19 Dec 14 H 2333.42 L 2299.26 C 2310.88 V 1.82 M
3450
3400
3350
3300
2250
A
B
POTENTIAL STOPPING VOLUME
Bar: Down
Vol: UHigh
Spr: Average
Close: Middle
Price: 2223.49
Chg: Narrow1994
Start

صفحه ۱۵۰

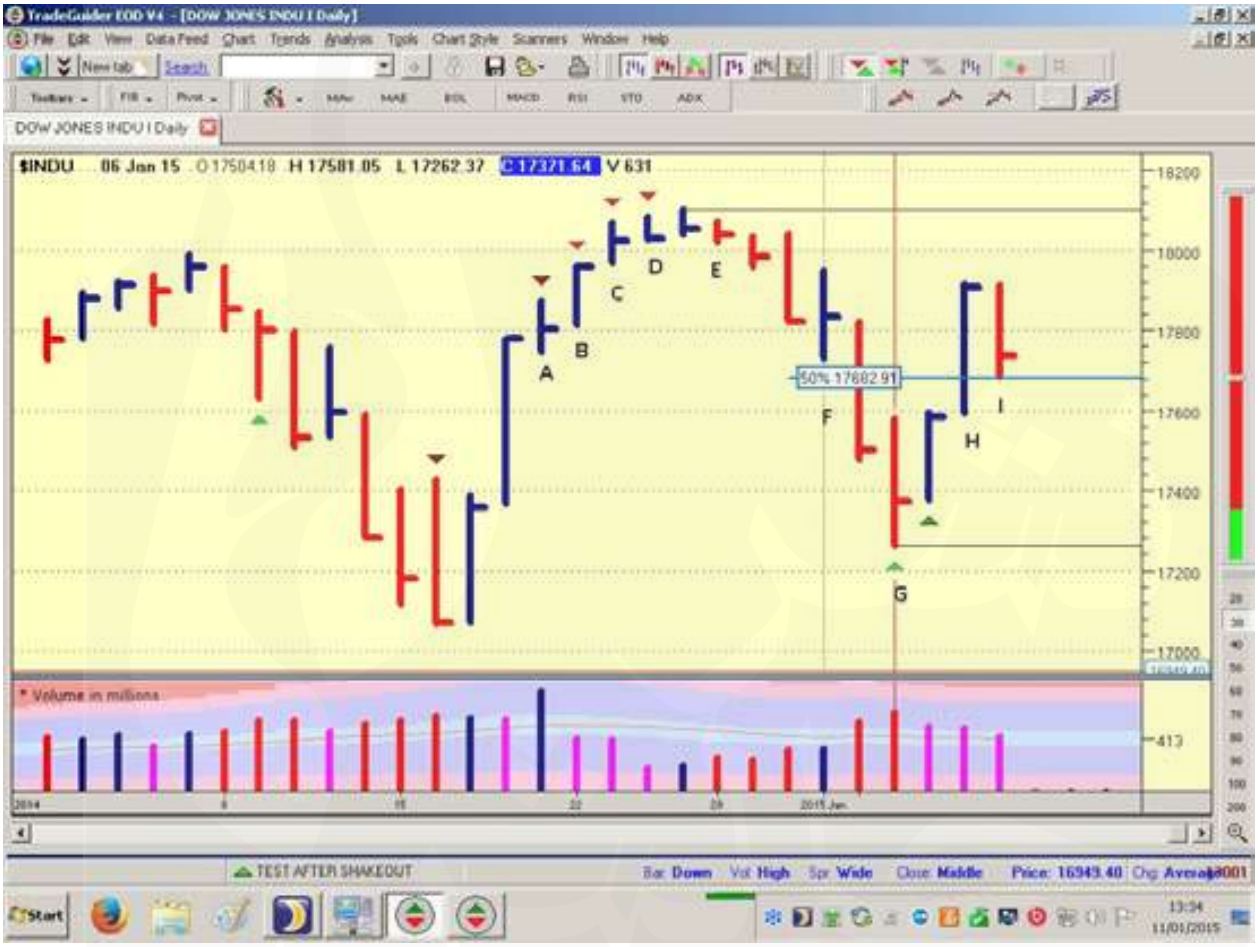

www.chalesh.ir

TradeGuider RT V4 - [YM #F,30]
File Edit View Data Feed Chart Trends Analysis Tools Scanners Window Help
YM #F,30
YM #F,30 22:00 09 Jan 15 O 17644 H 17644 L 17633 C 17633 V 109
17650
17800
17750
17739
17700
17650
17632
17600
A
B
C
D
E
9409
08:00
10:00
12:00
13:00
16:00
16:00
18:00
19:00
21:00
ESIGNAL, 27 Symbols
Bar Down Vol VLow Spr VNarrow Close Low Price: 17739
Start
13:32
11/01/2015

صفحه ۱۵۴

TradeGuider EOD V4 - [DOW JONES INDU I Daily]
DOW JONES INDU I Daily
$INDU 16 Jan 15 O 17320.00 H 17528.37 L 17243.55 C 17511.57 V 645
A
B
C
D
E
Volume in millions
NO DEMAND
Bar: Up Vol: High Spr: Average Close: High Price: 16976.76 Chg: Wide 19086

صفحه ۱۵۶

TradeGuider EOD V4 - [DOW JONES INDU I Daily]
$INDU 16 Jan 15 O 17479.61 H 17479.61 L 17252.38 C 17252.38 V 1297
A
B
C
* Volume in millions
NO DEMAND

صفحه ۱۵۷

TradeGuider EOD V4 - [WIG20 Daily]
DOW JONES INDU I Daily
WIG20 Daily
.WIG20 16 Jan 15 O 2254.33 H 2273.11 L 2225.93 C 2252.33 V 316778
2450
2400
2350
2300
2250
A
B
C
D
POTENTIAL STOPPING VOLUME
Bar: Down
Vol: Avg
Spr: Wide
Close: Middle
Price: 2197.36
Chg: Narrow1288
Start

صفحه ۱۵۸

TradeGuider EOD V4 - [DOW JONES INDU I Daily]
DOW JONES INDU I Daily
$INDU 23 Jan 15 O 17812.50 H 17812.58 L 17667.53 C 17672.60 V 492
A
B
C
D
E
F
* Volume in millions
TRAP UPMOVE
Bar: Down Vol: Zero Spr: None Close: Low Price: 17664.26 Chg: None-14138

صفحه ۱۶۰

www.chalesh.ir

TradeGuider RT V4 - [ES #F.D]
30 Jan 15 O 2019.25 H 2020.50 L 1986.25 C 1988.50 V 2.12 M
A
B
C
D
E
1960.21
Bar: Down Vol: Avg Spr: Average Close: Low Price: 1960.21

صفحه ۱۶۴

TradeGuider RT V4 - [ES #F,1H]
File Edit View Data Feed Chart Trends Analysis Tools Scanners Window Help
ES #F,1H
ES #F,1H 20:00 30 Jan 15 O 2002.25 H 2005.00 L 1986.25 C 1989.75 V 525432
2020
2015
2010
2005
2000
1995
1990
1989.75
1982.74
A
B
C
D
E
F
164.92 k
16:00
30/1
02:00
04:00
08:00
10:00
14:00
16:00
20:00
Bar Down Vol UHigh Spr VWide Close Low Price: 1982.74
Start
13:00
01/02/2015

صفحه ۱۶۵

TradeGuider RT V4 - [ES #F,W]
30 Jan 15 O 2035.00 H 2055.00 L 1982.00 C 1988.50 V 8.79 M
2100
2050
2000
1950
1900
1850
1800
A
B
C
7.33 M
Bar: Down Vol: High Spr: Wide Close: Low Price: 1783.15

صفحه ۱۶۷

TradeGuider EOD V4 - [Crude Oil Daily]
Crude Oil Daily
Dow Jones INDU A Daily
/CL 06 Feb 15 O 50.86 H 53.16 L 50.72 C 51.69 V 532369
A
B
C
D
E
NO DEMAND

صفحه ۱۶۹

TradeGuider EOD V4 - [WIG20 Daily]
WIG20 Daily
WIG20 11 Feb 15 O 0.00 H 0.00 L 0.00 C 0.00 V 0
2400
2350
2300
2250
A
B
C
E
NO DEMAND
Price: 2204.20

صفحه ۱۷۱

TradeGuider EOD V4 - [Dow Jones INDU A Daily]
Crude Oil Daily
Dow Jones INDU A Daily
DJI 06 Feb 15 O 17881.54 H 17951.09 L 17764.40 C 17824.29 V 936100
18200
18000
17800
17600
17400
17200
17000
A
B
C
D
E
1.10 M
NO DEMAND
Bar: Down Vol: Low Spr: Narrow Close: Middle Price: 16916.11 Chg: Narrow6059

صفحه ۱۷۲

TradeGuider EOD V4 - [Dow Jones INDU A Daily]
File Edit View Data Feed Chart Trends Analysis Tools Chart Style Scanners Window Help
Crude Oil Daily
Dow Jones INDU A Daily
DJI 06 Feb 15 O 17691.80 H 17932.54 L 17691.80 C 17932.54 V 1.74 M
Box size: 34.29146 Reversals: 1
18000
17800
17600
17561.66
17400
17200
17000
1.91 M
NO DEMAND
Bar: Up Vol: UHigh Spr: UWide Close: High Price: 17561.66 Chg: UWide24074
Start
12:44
06/02/2015

صفحه ۱۷۴

www.chalesh.ir

TradeGuider RT V4 - [ES #F,1H]
File Edit View Data Feed Chart Trends Analysis Tools Scanners Window Help
ES #F,1H
ES #F,1H 22:00 13 Feb 15 O 2094.50 H 2095.00 L 2094.25 C 2094.75 V 2217
2096
2094.75
2094
2092
2090
2088
2086
2084
2082
2088.84
A
B
C
D
84.27 k
05:00 08:00 09:00 11:00 14:00 17:00 18:00 20:00
Bar Up Vol VLow Spr VNarrow Close Middle Price 2088.84
Start
13:46
15/02/2015

صفحه ۱۷۷

TradeGuider EOD V4 - [WIG20 Daily]
WIG20 13 Feb 15 O 2344.81 H 2346.95 L 2335.86 C 2346.95 V 203923
A
B
C
D
NO SUPPLY
Price trend
Bar Up
Vol Avg
Spr Narrow
Close High
Price: 2210.52

صفحه ۱۷۸

www.chalesh.ir

TradeGuider RT V4 - [Dow Jones INDU A,Daily]
Dow Jones INDU A,Daily
20 Feb 15 O 17985.77 H 18144.29 L 17878.37 C 18140.44 V 1.11 M
A
B
C
D
18140.44
18000
17800
17600
17400
17200
17000
16344.06
946.55 K
Bar: Up Vol: Avg Spr: Wide Close: High Price: 16344.06

صفحه ۱۸۲

www.chalesh.ir

TradeGuider EOD V4 - [Dow Jones INDU A Daily]
TAURONPE Daily
WIG20 Daily
TPSA Daily
BOGDANKA Daily
ASSECOPOL Daily
DOW JONES INDU I Daily
Dow Jones INDU A Daily
DJI 27 Feb 15 O 18213.30 H 18213.30 L 18132.40 C 18132.78 V 1.01 M
A
B
C
D
E
18200
18000
17800
17600
17400
17200
17000
NO DEMAND
Bar: Down Vol: Avg Spr: Narrow Close: Low Price: 16928.24 Chg: Wide -8171
Start

صفحه ۱۸۵

www.chalesh.ir

TradeGuider EOD V4 - [WIG20 Daily]
WIG20 Daily
WIG20 27 Feb 15 O 2361.45 H 2368.58 L 2355.17 C 2357.18 V 292204
2380
2360
2340
2320
2300
2280
2260
2240
2220
A
196.40 k
SUPPLY COMING IN
Bar: Up Vol: Zero Spr: None Close: High Price: 2289.63 Chg: None
Start
13:04
01/03/2015

صفحه ۱۸۸

TradeGuider EOD V4 - [DOW JONES INDU I Daily]
DOW JONES INDU I Daily
$INDU 06 Mar 15 O 18135.72 H 18135.72 L 17825.15 C 17856.28 V 618
A
B
C
D
E
F
50% 17663.19
18400
18200
18012.96
17800
17600
17400
17200
17000
457
NO DEMAND Price trend
Bar: Down Vol: High Spr: UWide Close: Low Price: 18012.96 Chg: UWide27894
Start

صفحه ۱۸۹

TradeGuider RT V4 - [ES #F.5]
ES #F.5
22:10 06 Mar 15 O 2071.75 H 2072.75 L 2071.75 C 2072.25 V 1427
2076
2074
2072.25
2071.20
2070
2068
2066
A B
C
15.00 k
Bar Up Vol VLow Spr Wide Close Middle Price: 2071.20

صفحه ۱۹۱

TradeGuider RT V4 - [WIG20,Daily]
06 Mar 15 O 2358.87 H 2361.73 L 2340.36 C 2345.93 V 202799
2351.09
A
B
C
D
2380
2360
2340
2320
2300
2280
2260
2240
2220
207.95 k

صفحه ۱۹۲

TradeGuider EOD V4 - [DOW JONES INDU I Daily]
DOW JONES INDU I Daily
$INDU 13 Mar 15 O 17889.05 H 17889.05 L 17629.89 C 17749.31 V 537
50% 17663.19
A
B C D E
BOTTOM REVERSAL
Bar: Down Vol: High Spr: Wide Close: Middle Price: 17772.52 Chg: Wide 14590

صفحه ۱۹۶

www.chalesh.ir

TradeGuider EOD V4 - [WIG20 Daily]
DOW JONES INDU I Daily
WIG INDEX TR Daily
WIG20 Daily
WIG20 13 Mar 15 O 2329.03 H 2330.76 L 2297.37 C 2303.40 V 194789
A
B C
D
E
SUPPLY COMING IN

صفحه ۱۹۹

www.chalesh.ir

TradeGuider EOD V4 - [DOW JONES INDU I Daily]
DOW JONES INDU I Daily
$INDU 20 Mar 15 O 18085.55 H 18085.55 L 17971.93 C 17971.93 V 1249
Box size: 37.87103 Reversals: 1
10300
10200
10100
10000
17900
17800
17700
17600
* Volume in millions
920
NO DEMAND
Bar: Down Vol: UHigh Spr: Wide Close: Low Price: 17565.32 Chg: UWidd 1361
Start
12:50
22/03/2015

صفحه ۲۰۳

TradeGuider EOD V4 - [WIG20 Daily]
DOW JONES INDU I Daily
WIG20 Daily
FTSE 100 INDEX Weekly
FTSE100 Index Daily
FTSE 100 INDEX Weekly
WIG20 Daily
WIG20 20 Mar 15 O 2387.65 H 2411.05 L 2383.97 C 2407.70 V 598734
SUPPLY OVERCOMING DEMAND

صفحه ۲۰۴

TradeGuider EOD V4 - [WIG20 -> Weekly]
DOW JONES INDU I Daily
WIG20 Daily
FTSE 100 INDEX Weekly
FTSE100 Index Daily
FTSE 100 INDEX Weekly
WIG20 -> Weekly
WIG20 20 Mar 15 O 2306.79 H 2411.05 L 2301.25 C 2407.70 V 1.39 M
2550
2500
2450
2400
2350
2300
2250
A
B
C
D
E
F
1.11 M
SUPPLY COMING IN Price trend
Bar: Up Vol: High Spr: Wide Close: High Price: 2190.80
Start
13:09
22/03/2015

صفحه ۲۰۵

TradeGuider EOD V4 - [DOW JONES INDU I Daily]
DOW JONES INDU I Daily
$INDU 27 Mar 15 O 17673.63 H 17729.14 L 17630.49 C 17712.65 V 446
19200
19000
17800
17600
17400
A
B
C
D
E
F
50% 17663.19
* Volume in millions
523
STRENGTH COMING IN
Bar: Up Vol: Avg Spr: Narrow Close: High Price: 17270.63 Chg: VNarrow
Start
12:47
29/03/2015

صفحه ۲۰۶

TradeGuider EOD V4 - [DOW JONES INDU I Daily]
DOW JONES INDU I Daily
$INDU 27 Mar 15 O 17744.71 H 17744.71 L 17631.09 C 17631.09 V 951
Box size: 37.87103 Reversals: 1
18300
18200
18100
18000
17900.55
17800
17700
17600
* Volume in millions
863
STRENGTH COMING IN
Bar: Down Vol: Zero Spr: UWide Close: Low Price: 17900.55 Chg: None-11361
Start
12:47
29/03/2015

صفحه ۲۰۸

TradeGuider EOD V4 - [WIG20 Daily]
DOW JONES INDU I Daily
WIG20 Daily
WIG20 27 Mar 15 O 2379.49 H 2389.83 L 2373.18 C 2373.18 V 200042
A
2420
2400
2380
2360
2340
2320
2300
2285.70
219.41 k
NO DEMAND
Bar: Down Vol: Avg Spr: Narrow Close: Low Price: 2285.70 Chg: VNarrow321
Start
12:52
29/03/2015

صفحه ۲۰۹

TradeGuider EOD V4 - [DOW JONES INDU I Daily]
DOW JONES INDU I Daily
$INDU 02 Apr 15 O 17699.52 H 17815.03 L 17673.49 C 17763.24 V 378
50% 17683.19
A
B
C
D
* Volume in millions
NO DEMAND
Bar Up Vol UHigh Spr UWide Close Middle Price 17515.18 Chg UWide 6506

صفحه ۲۱۰

www.chalesh.ir